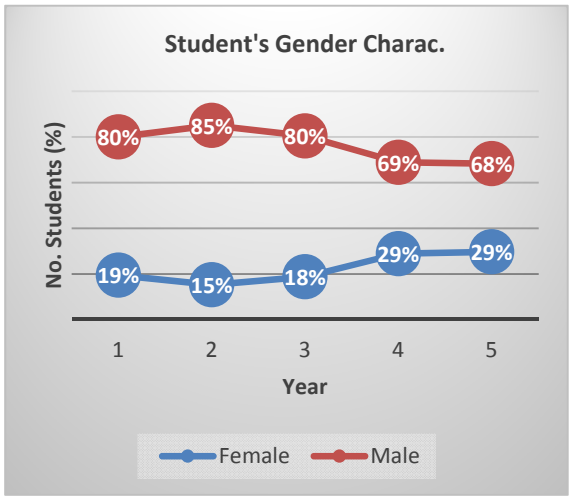
Student's Gender Charac.
No. Students (%)
80%
85%
80%
69%
68%
19%
15%
18%
29%
29%
1
2
3
4
5
Year
Female
Male

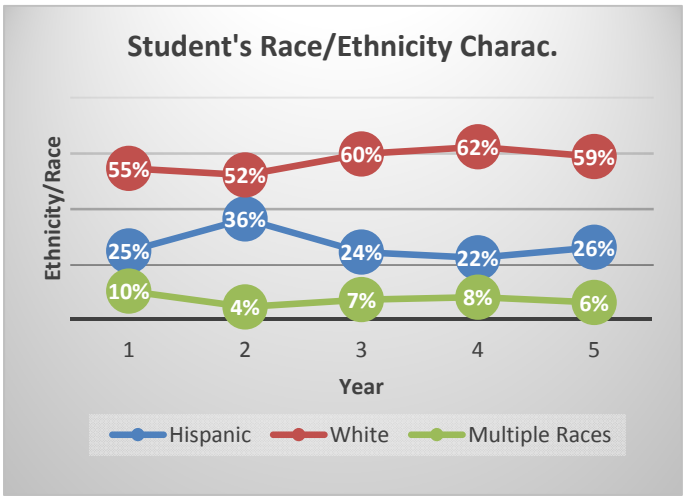
Student's Race/Ethnicity Charac.
Ethnicity/Race
55%
52%
60%
62%
59%
25%
36%
24%
22%
26%
10%
4%
7%
8%
6%
1
2
3
4
5
Year
Hispanic
White
Multiple Races

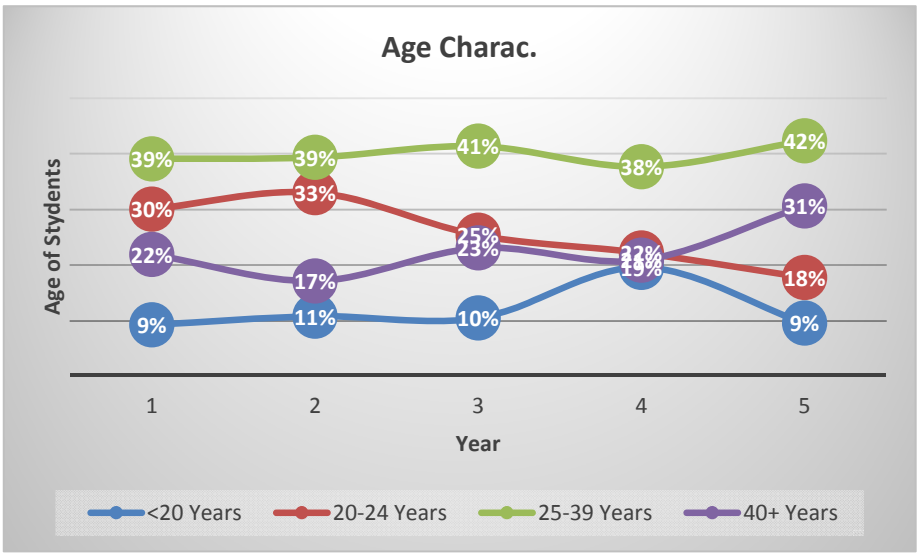
Age Charac.
Age of Stydents
39%
39%
41%
38%
42%
30%
33%
25%
22%
23%
31%
17%
18%
9%
11%
10%
9%
1
2
3
4
5
Year
<20 Years
20-24 Years
25-39 Years
40+ Years