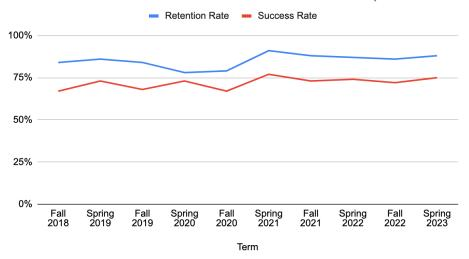
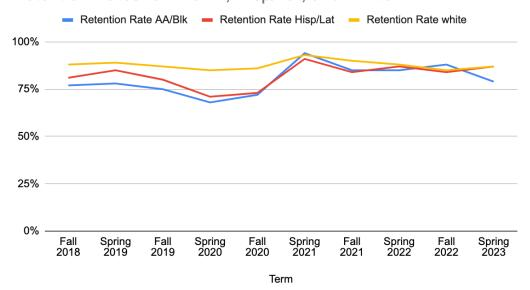
### Overall Biology Department Data



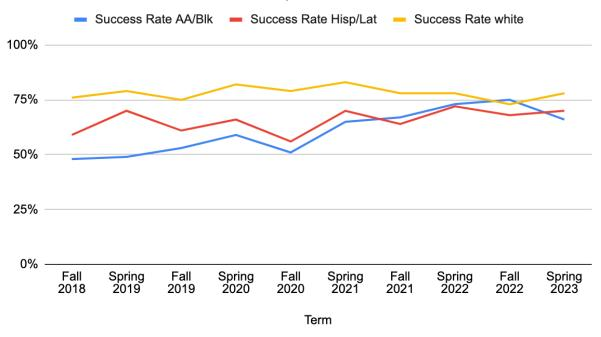


### Overall Biology Department Data -disaggregated

#### Retention Rates for AA/Blk, Hisp/Lat, and White

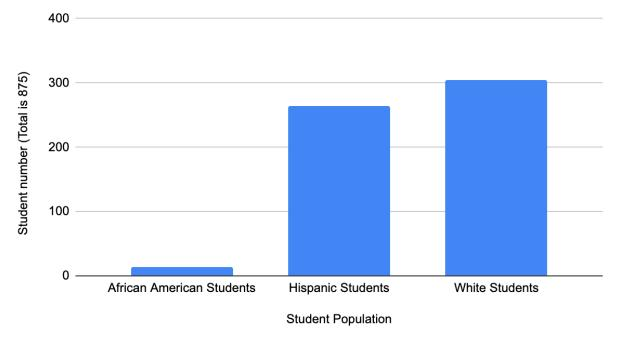


#### Success Rates for AA/Blk, Hisp/Lat, and White



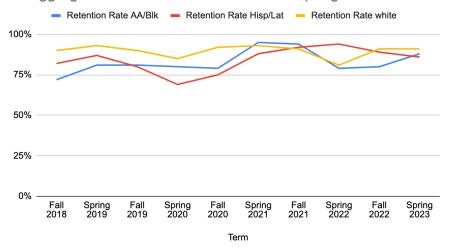
#### Bio 230 and 240 Access Data

## Student Totals in Bio 230 and Bio 240 over 5 Years

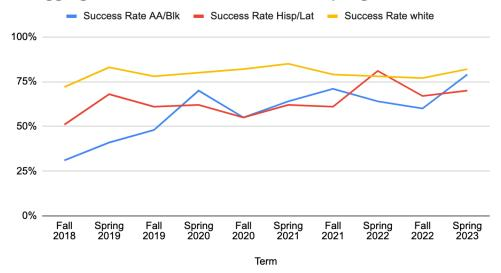


### Bio 130 Success and Retention -disaggregated



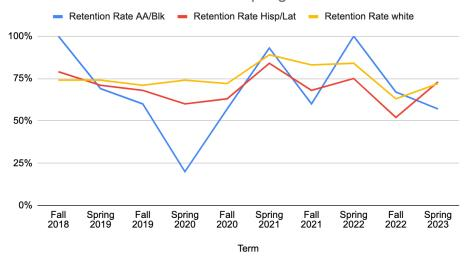


#### Disaggregated Success Rates Fall 2018-Spring 2023

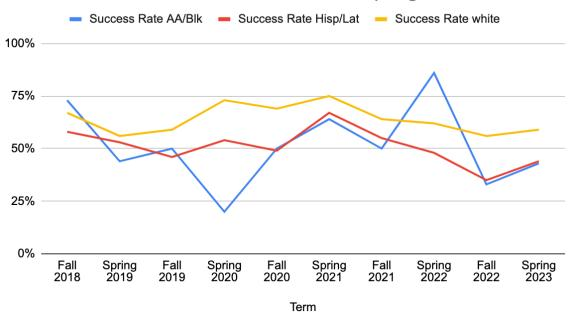


### Bio 140 Success and Retention -disaggregated

Retention Rates From Fall 2018-Spring 2023



#### Success Rates Bio 140 from Fall 2018 - Spring 2023



# At a CRAB Meeting: Data Dive on Bio 130 and Bio 140





